

Designed by GamFratesi

PRODUCT

COLOURS











DESCRIPTION

The Modern Line Side Table was first produced in 1949 by the feminine pioneer Greta M. Grossman The Modern Line Side Lable was first produced in 1949 by the feminine pioneer Greta M. Grossman and with its simple forms it successfully combines lightness and functionality into a modern yet organic character. Its slender metal legs produce a playful silhouette, while the linoleum table top with different colour options creates an eye-catching feature indicative of Grossman's designs. Highly versatile, the Modern Line Side Table is perfectly suitable as a coffee table, side table or occasional table when extra space is needed.

VERSION

Green Conifer - Green Linoleum with plywood edge // black lacquered frame / RAL 9005 gloss 10-15 Red Burgundy - Red Linoleum with plywood edge // black lacquered frame / RAL 9005 gloss 10-15 Black - Black Linoleum with plywood edge // black lacquered frame / RAL 9005 gloss 10-15 Grey Blue Pewter - Grey Blue Linoleum with plywood edge // black lacquered frame / RAL 9005 gloss 10-15 PACKAGING TYPE

<u>TY</u>PES

Order item - look for part number in the pricelist.

The series consists of the following:

Modern Line Pouffe, Daybed, Dining Lounge Chair, Dining Sofa, Pouffe, Sofa.

FACTS

MEASUREMENT Height: 430 mm Width: 350 mm Table top diameter: 350 mm Table top thickness: 24 mm Leg diameter: 14 mm

Ø35: Table top 1,8 kg, Frame 2 kg

PACKAGING MEASUREMENT - L X W X H CM Table top: L: 37 X W: 37 X H: 3 CM Frame: L: 31 X W: 28 X H: 44 CM

WEIGHT PACKAGING - MATERIAL TYPE

Ø35 Table top:

- Delivery note: 5 g - Cardboard 450 g

- Foam protector: 45 g

Total: 0,5 kg

Ø35 Table frame:

- Delivery note: 5 g - Cardboard: 550 g

- Foam protector: 100 g

- Mounting instruction: 10 g

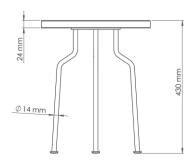
Total: 0.67 kg

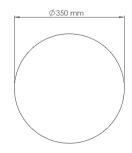
WEIGHT TOTAL: 5 kg

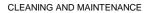
NUMBER OF PARCELS

2 psc.

MEASUREMENTS









Black Lacquered Metal Frame

Daily cleaning is done by wiping the frame with a clean dry cloth, or with a cloth hardly wrung in clean water. Dirty surfaces are cleaned with a hardly wrung cloth out of soapy water or in water with added liquid soap. Wipe after with a clean dry cloth.

Linoleum Top

For Linoleum Surfaces maintenance, see the included Linoleum Surfaces Maintenance instruction sheet.

ENVIRONMENT Parts can be separated and sorted for recycling. TESTS CERTIFICATION AND LABELS

14-12-2017 Document no.: 53-05-100-01 2/2