

PRODUCT SHEET 2021 05 VER.02





The PEANUT lamp was introduced in 1946 at a time when fluorescent lighting was gaining widespread popularity across society. But like many of his fellow contemporaries, Bent Karlby shared a strong distaste for this harsh and cold lighting. With its organic shapes and elegant brass detailing - completed with Karlby's hallmark peepholes - the PEANUT lamp became his solution for soft and pleasant room lighting that was equally appealing to look at. Today, this mid-century pendant is a classic, full of character. The curvy-shaped shade is crafted from mouth-blown opalized glass, complimented by an elegant brass top and bottom piece.



PRODUCT SHEET 2021 05 VER.02



A MID-CENTURY CLASSIC FULL OF CHARACTER

Bent Karlby was inspired by the soft curves of a peanut shell that holds two peanuts above each other. Karlby transformed this inspiration into the distinctive PEANUT pendant. The softness of the opal glass is complemented by the brass detailing in the top and bottom - a characteristic feature that was used in other of Karlby's later designs. Today, the pendant is still as charming and expressive as it was when designed in 1946.

Bentkarly)





PEANUT¹⁷⁵



Category Pendant

Type of light Diffuse

Purpose Ambient

Materials 3-layered opal glass Solid brass

Colours White/brass

Weight 1 kg

Direction of light source Downwards

Light source One bulb needed Not included

Recommended bulb Philips LED 4.3W 470 lumen

Socket size E14

Max wattage 40 W

Canopy Standard white

Cord White textile 3 m



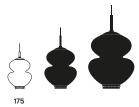
See full product description at lyfa.com/collections/peanut

CONCEPT AND CRAFTSMANSHIP

PEANUT comes in three different sizes and is designed to hang by itself or in clusters. The peanutshaped lampshade is carefully crafted from handblown 3-layered opal glass and completed by a top and bottom piece in solid brass.

LIGHTSCAPE

As a result of the thickness of the 3-layered opalized glass, PEANUT emits a uniform and extremely comfortable lighting experience. The glass diffuser can easily be detached to create a more direct lighting experience. This is a gorgeous lamp with the ability to cozy up any environment.







PEANUT 250



Category Pendant

Type of light Diffuse

Purpose Ambient

Materials 3-layered opal glass Solid brass

Colours White/brass

Weight 2,3 kg

Direction of light source Downwards

Light source One bulb needed Not included

Recommended bulb Philips LED 8W 806 lumen

Socket size E27

Max wattage 60 W

Canopy Standard white

Cord White textile 3 m



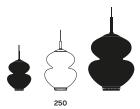
See full product description at lyfa.com/collections/peanut

CONCEPT AND CRAFTSMANSHIP

PEANUT comes in three different sizes and is designed to hang by itself or in clusters. The peanutshaped lampshade is carefully crafted from handblown 3-layered opal glass and completed by a top and bottom piece in solid brass.

LIGHTSCAPE

As a result of the thickness of the 3-layered opalized glass, PEANUT emits a uniform and extremely comfortable lighting experience. The glass diffuser can easily be detached to create a more direct lighting experience. This is a gorgeous lamp with the ability to cozy up any environment.







PEANUT 400



Category Pendant

Type of light Diffuse

Purpose Ambient

Materials 3-layered opal glass Solid brass

Colours White/brass

Weight 4,2 kg

Direction of light source Downwards

Light source One bulb needed Not included

Recommended bulb Philips LED 13W 1521 lumen

Socket size E27

Max wattage 60 W

Canopy Brass

Cord White textile Steel wire 6 m



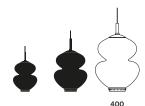
See full product description at lyfa.com/collections/peanut

CONCEPT AND CRAFTSMANSHIP

PEANUT comes in three different sizes and is designed to hang by itself or in clusters. The peanutshaped lampshade is carefully crafted from handblown 3-layered opal glass and completed by a top and bottom piece in solid brass.

LIGHTSCAPE

As a result of the thickness of the 3-layered opalized glass, PEANUT emits a uniform and extremely comfortable lighting experience. The glass diffuser can easily be detached to create a more direct lighting experience. This is a gorgeous lamp with the ability to cozy up any environment.





LIGHTSCAPE PEANUT

DIRECT LIGHTING

Direct lighting is focused illumination with an exposed light source. It enhances the visibility and directs the light to where it is needed. By highlighting objects and surfaces, direct lighting is useful for specific purposes, like reading a book or prepping food in the kitchen. Choosing the correct light source is vital to avoid glare and lighting that is too harsh.

INDIRECT LIGHTING

Indirect lighting is ideal for creating an ambient setting as illumination relies on reflected, indirect light from the source. The light is emitted in different directions, which adds a delicate brightness, while the concealed light source ensures a glare-free experience. Choosing the correct light source is important to provide a sufficient level of illumination.

DIFFUSED LIGHTING

Diffused lighting is non-directional; a soft, scattered light that is not directed at particular objects or surfaces. The light passes through a translucent surface, creating a softer appearance that serves well as overall room illumination or to create an ambient setting. Choosing the correct light source is essential to avoid unwanted patterns on the illuminated surfaces.

PURPOSE

DIRECT

Lighting a room is all about a comfortable level of illumination, which is the result of a complex interplay between the room, atmosphere, light, and form. Different types of light entail different purposes. Based on our collection, we differentiate between three distinctive purposes: task, ambient and decorative lighting.

DIFFUSED

INDIRECT

TASK

A supportive light to better accomplish a task or specific activity

AMBIENT

An overall light to set or improve the atmosphere of the room

DECORATIVE

A delicate light to draw attention and add distinction to a room

* IF BOTTOM GLASS DIFFUSER IS REMOVED