
GUBI

Semi Pendant - Ø60, EU

Designed by Bonderup & Thorup - 1968



ITEM NUMBER

Semi Pendant - Ø60 (Shade: White Semi Matt) 10015265 Semi Pendant - Ø60 (Shade: Black Semi Matt) 10015266 Semi Pendant - Ø60 (Shade: Dark Cocoa Glossy) 10110915

DESCRIPTION

The Semi Pendant is a unique pendant lamp, based on two quarter-circles put together, back-to-back. It's distinctive arch-shaped, enamelled metal shade creates a diffused, cone-shaped light, ideal over a dining table or kitchen work surface. With its lightness of form, unique timeless design and range of colours and sizes, the Semi Pendant is extremely versatile and well suited to both private and public spaces.

The Semi Pendant was designed in 1968 as a product of the creative partnership between Claus Bonderup and Torsten Thorup. Reacting against the soft organic forms, the so-called cosy era, that was dominating Denmark at the time, Bonderup and Thorup wanted to create a lamp that incorporated sharp, clean lines and a geometric shape. Their design was submitted for a competition at the Royal Danish Academy of Fine Arts, School of Architecture and won first prize. In the 1980s the pendant achieved great success and became, at that time, the best-selling Danish design and gained worldwide recognition and iconic status.

Materials & Finishes

SHADE FINISH White Semi Matt, Black Semi Matt, Dark Cocoa glossy



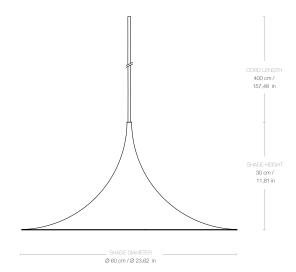
CANOPY FINISH Black (RAL 9005) on all models except White (RAL 9003) on white semi matt shade

CORD SHAPE Round

CORD COLOR Black textile on all models except White textile on white semi matt shade

MATERIALS Metal

Dimensions



LAMP DIAMETER Ø 60 cm

LAMP HEIGHT 30 cm

SHADE DIAMETER Ø 60cm

SHADE HEIGHT 30 cm

CANOPY DIAMETER Ø 11,5 cm

CANOPY HEIGHT 6 cm

CORD LENGTH 400 cm

Weight

TOTAL WEIGHT 2,05 kg

Number of parcels

PACKAGING LENGTH 64 cm

PACKAGING WIDTH 64 cm

PACKAGING HEIGHT 38 cm

PACKAGING WEIGHT 1,7 kg

GROSS WEIGHT 3,75 kg

Electrical Specifications

BULB SOCKET E27

RECOMMENDED BULB 6W-10W LED, 810 lm

VOLTAGE 240V

BULB INCLUDED No

Test & Certifications

CERTIFICATION CE 🗆 🕏

ISOLATION CLASS

IP CLASSIFICATION 20

GUBI

Semi Pendant - Metal Ø60, EU

Designed by Bonderup & Thorup - 1968



ITEM NUMBER

Semi Pendant - Metal Ø60 (Shade: Polished Brass)10015240Semi Pendant - Metal Ø60 (Shade: Chrome)10015241Semi Pendant - Metal Ø60 (Shade: Copper)10015239

DESCRIPTION

The Semi Pendant is a unique pendant lamp, based on two quarter-circles put together, back-to-back. It's distinctive arch-shaped, enamelled metal shade creates a diffused, cone-shaped light, ideal over a dining table or kitchen work surface. With its lightness of form, unique timeless design and range of colours and sizes, the Semi Pendant is extremely versatile and well suited to both private and public spaces.

The Semi Pendant was designed in 1968 as a product of the creative partnership between Claus Bonderup and Torsten Thorup. Reacting against the soft organic forms, the so-called cosy era, that was dominating Denmark at the time, Bonderup and Thorup wanted to create a lamp that incorporated sharp, clean lines and a geometric shape. Their design was submitted for a competition at the Royal Danish Academy of Fine Arts, School of Architecture and won first prize. In the 1980s the pendant achieved great success and became, at that time, the best-selling Danish design and gained worldwide recognition and iconic status.

Materials & Finishes

SHADE FINISH Polished brass, Chrome, Copper



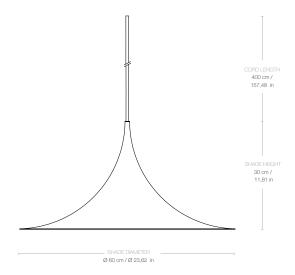
CANOPY FINISH Polished brass, Chrome, Copper (Color same as shade)

CORD SHAPE Round

CORD COLOR Black textile

MATERIALS Metal

Dimensions



LAMP DIAMETER Ø 60 cm

LAMP HEIGHT 30 cm

SHADE DIAMETER Ø 60cm

SHADE HEIGHT 30 cm

CANOPY DIAMETER Ø 11,5 cm

CANOPY HEIGHT 6 cm

CORD LENGTH 400 cm

Weight

TOTAL WEIGHT 2,8 kg

Number of parcels

PACKAGING LENGTH 64 cm

PACKAGING WIDTH 64 cm

PACKAGING HEIGHT 38 cm

PACKAGING WEIGHT 1,75 kg

GROSS WEIGHT 4,55 kg

Electrical Specifications

BULB SOCKET E27

RECOMMENDED BULB 6W-10W LED, 810 lm

VOLTAGE 240V

BULB INCLUDED No

Test & Certifications

CERTIFICATION CE 🗆 🕏

ISOLATION CLASS

IP CLASSIFICATION 20